# **Installing Macrium Reflect**

Release Notes

The latest release notes for Macrium Reflect v7 can be found here: http://updates.macrium.com/reflect/v7/latest\_release\_notes.asp
For additional information on upgrading v6 to v7 please see Installing a Macrium Reflect v6 to v7 Upgrade

This article explains how to install Macrium Reflect on an Internet connected PC using the Macrium Reflect download agent.

For a description on installing to an offline (non Internet connected) PC please see here

- Downloading Macrium Reflect Installer and PE Components
- Modifying the default selections
- Resolving Download Issues
- WinPE Download Locations

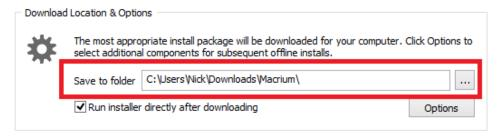
## Downloading Macrium Reflect Installer and PE Components

- 1. Macrium Reflect Download Manager and run it
- If you have purchased Macrium Reflect then Click 'Full Software' and enter a valid license key to automatically download your purchased product.

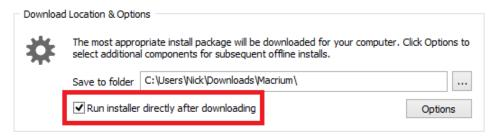


To download a 30 day trial Click 'Trial Software' and select the Macrium Reflect Edition from the dropdown list to the right.

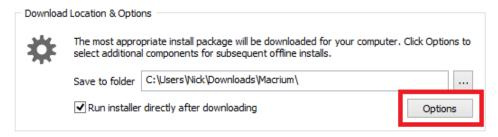
3. Enter the folder where the downloads will be saved to or Click '...' to select a folder.



Click 'Run installer directly after downloading' to run the installation package as soon as the download completes successfully.
 Note: If you intend to install on another computer then leave this item unchecked.



5. Click Options to select different download options (see Modifying the default selections):

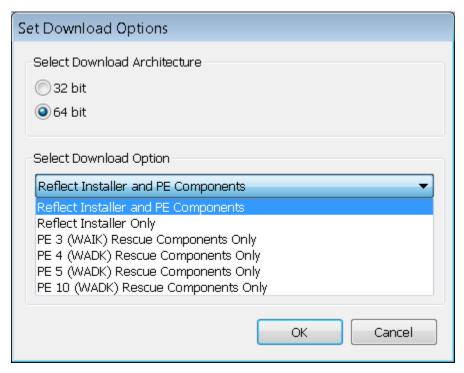


6. Click Download to start downloading your installation files.

# Modifying the default selections

By default, the most appropriate installation for your PC will be selected for download. This is based on operating system, architecture, and existing rescue media components. For more options **Click 'Options'** on the main download agent window as seen at step 5 above:

Select download options and architecture.



| Option                                 | Description                                                                                                                                                                                             |
|----------------------------------------|---------------------------------------------------------------------------------------------------------------------------------------------------------------------------------------------------------|
| Reflect Installer and PE<br>Components | Downloads both the Macrium Reflect installer and the <b>default Windows PE component files</b> for currently running Windows OS:                                                                        |
|                                        | PE Windows Version                                                                                                                                                                                      |
|                                        | PE 3.1 Windows XP, Windows 7, Windows Vista, Server 2003, Server 2008, Server 2008R2                                                                                                                    |
|                                        | PE 10 All other Windows versions.                                                                                                                                                                       |
| Reflect Installer Only                 | Downloads the Macrium Reflect installer for the chosen trial or entered license key.  This option will be defaulted if you have already downloaded the default Windows PE component .zip file and it is |
|                                        | located in the download folder.                                                                                                                                                                         |
| PE 3 (WAIK)                            | Downloads the Windows PE 3.1 components to file PE3x86.zip or PE3x64.zip                                                                                                                                |
| PE 4 (WADK)                            | Downloads the Windows PE 4 components to file PE4x86.zip or PE4x64.zip                                                                                                                                  |

| PE 5 (WADK)  | Downloads the Windows PE 5 components to file PE5x86.zip or PE5x64.zip    |
|--------------|---------------------------------------------------------------------------|
| PE 10 (WADK) | Downloads the Windows PE 10 components to file PE10x86.zip or PE10x64.zip |

For more information on the different versions of Windows PE see this help page.

The default and most usual option is 'Reflect Installer and PE Components'. This downloads all the files to run Macrium Reflect and create your rescue media.

The PE 3, PE 4, PE 5 or PE 10 Components only options can be used to download just the PE component files. The downloaded .zip file can be supplied when building the Windows PE rescue media or copied to a different PC.

Click 'OK' to return to main Agent Window.

#### Resolving Download Issues

## **Download Failures (Error Code: 1)**

Download failures can generally be attributed to either an unstable internet connection or anti virus/malware software interfering with the download. Please try the following steps to resolve the issue

- · Reboot the computer to clear any internet cache files
- Disable anti virus/malware software for the duration of the download and installation of Macrium Reflect.
- Download the Macrium Reflect installer on it's own. If the internet connection is unstable, the prolonged download of WinPE components can be
  postponed and attempted from within the Macrium Reflect software
- · Perform a CleanBoot of Microsoft Windows (see: this link for more help) to remove any third party components possibly affecting the download
- Download the installer on another computer

#### MD5 Checksum Failures (Error Code: 2)

MD5 checksum failures can generally be attributed to either an unstable internet connection or anti virus/malware software. Please try the following steps to resolve the download issue:

- · Reboot the computer to clear any internet cache files
- Anti virus/malware or another third party process has either locked or quarantined the downloaded file preventing the MD5 check. Temporarily
  disable these forms of software for the duration of the download an install process
- Perform a CleanBoot of Microsoft Windows (see: this link for more help) to remove any third party components possibly affecting the download

#### WinPE Download Locations

WinPE installations can be downloaded and installed manually from the following Microsoft links, negating the need to use the Macrium Reflect download manager for WinPE Components.

WARNING: These downloads from Microsoft will be very large and are generally in excess of 1GB

- WinPE 3 (WAIK) Recommended for Windows 7 and earlier
- WinPE 3.1 Update (WAIK) Recommended for Windows 7 and earlier
- WinPE 4 (WADK) Recommended for Windows 8 and later
- WinPE 5 (WADK) Recommended for Windows 8.1 and later
- WinPE 10 (WADK) Recommended for Windows 10 and later